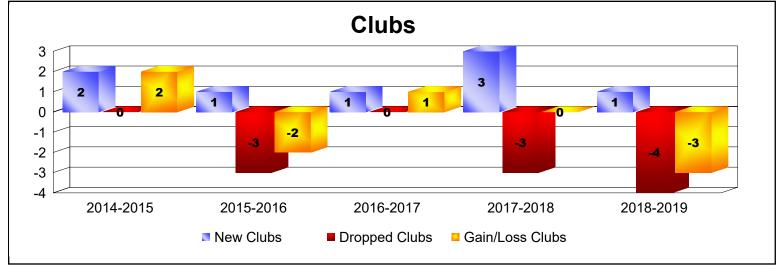
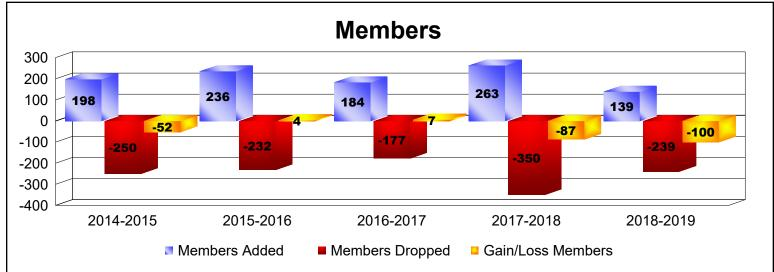
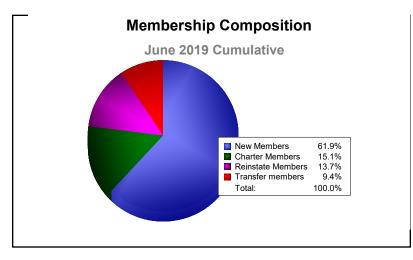
District 4 C3

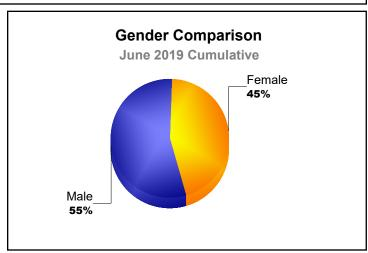
As of June 2019 Cumulative

Year	New Clubs	Dropped Clubs	Gain/ Loss Clubs	New Members	Charter Members	Reinstate Members	Transfer Members	Total Member Added	Total Members Dropped	Gain/ Loss Members
2014-2015	2	0	2	117	54	22	5	198	-250	-52
2015-2016	1	-3	-2	187	23	17	9	236	-232	4
2016-2017	1	0	1	125	47	3	9	184	-177	7
2017-2018	3	-3	0	147	78	18	20	263	-350	-87
2018-2019	1	-4	-3	86	21	19	13	139	-239	-100
Average	2	-2	0	132	45	16	11	204	-250	-46









MBR0065 Page 1 of 1 10/23/2019 1:29:16PM